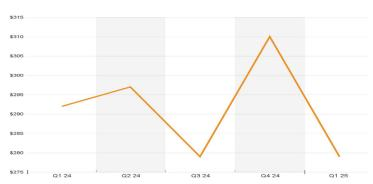
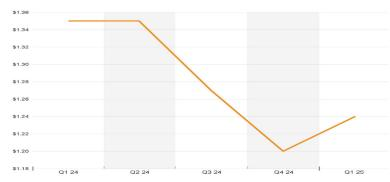
VISTA MARKET REPORTS AND COMPS YEAR-END 2024

INDUSTRIAL



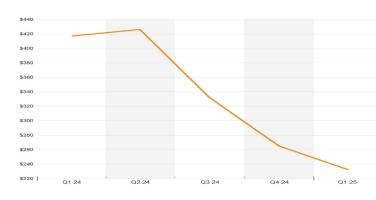


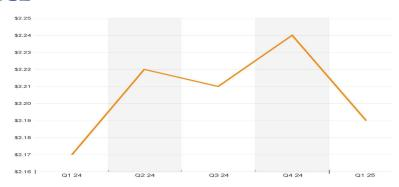
GROSS ASKING SALES PRICE

GROSS ASKING RENT PSF

YTD SALES AND LEASING SNAP SHOT				
Average Market Cap Rate	6.1%	YTD Net Absorption PSF	(269,927)	
Average Asking Sales Price PSF	\$310	Available SF	1,595,314	
Average Monthly Asking Rent PSF	\$1.20	Vacancy Rate	7.8%	
Inventory Buildings	536	Inventory SF	13,559,039	

OFFICE





GROSS ASKING SALES PRICE

GROSS ASKING RENT PSF

YTD SALES AND LEASING SNAP SHOT				
Average Market Cap Rate	8.2%	YTD Net Absorption PSF	24,644	
Average Asking Sales Price PSF	\$265	Available SF	187,199	
Average Monthly Asking Rent PSF	\$2.24	Vacancy Rate	13.8%	
Inventory Buildings	179	Inventory SF	1,774,588	

STATISTICS AND GRAPHS BASED ON INFORMATION PROVIDED BY COSTAR REALTY INFORMATION INC. 01.20.2025

SAN DIEGO COMMERCIAL

TIM CLEPPER - PRESIDENT
380 S. MELROSE DR., SUITE 367, VISTA, CA 92081
TIM@SANDIEGOCOMMERCIAL.INFO
CA DRE BROKER #: 01354303

RECENTLY SOLD IN VISTA



2588 Progress Street Sale Date: 09/13/2024 Sale Price: \$7,350,000 30,866 SF - Service 2.71 Acre Parcel



Sold By San Diego Commercial 1964 S Santa Fe Avenue Sale Date: 08/08/2024 Sale Price: \$1,540,000 1,442 SF - Showroom and Office 20,828 SF Parcel



925 Poinsettia Avenue, A17 Sale Date: 09/13/2024 Sale Price: \$860,000 - (\$373.59/PSF) 2,302 SF - Manufacturing Clear Height: 20'



2065 Thibodo Road Sale Date: 07/29/2024 Sale Price: \$22,617,500 - (\$294.22/PSF) 76,872 SF - Industrial R&D 4.13 Acre Parcel



1204 Avenida Chelsea Sale Date: 07/19/2024 Sale Price: \$2,412,500 - (\$324.96/PSF) 7,424 SF - Warehouse 0.51 Acre Parcel



1251 Avenida Chelsea Sale Date: 07/02/2024 16,866 SF - Warehouse \$5,178,000 - (\$307.01/PSF) 2.00 Acre Parcel

Sales Comps based on information provided by CoStar Realty Information Inc 01.19.2025

SAN DIEGO COMMERCIAL

TIM CLEPPER - PRESIDENT 380 S. MELROSE DR., SUITE 367, VISTA, CA 92081 TIM@SANDIEGOCOMMERCIAL.INFO WWW.SANDIEGOCOMMERCIAL.INFO CA DRE BROKER #: 01354303

ON THE MARKET FOR SALE IN VISTA



2260 Oak Ridge Way 59,379 SF - Manufacturing 3.78 Acre Parcel \$14,950,000 - (\$251.77/PSF)



1205 Avenida Chelsea 22,707 SF - Warehouse 1.20 Acre Parcel Call For Pricing



2640 Progress Street
33,804 SF - Manufacturing
1.76 Acre Parcel
Call For Pricing



2425 La Mirada Drive 29,475 SF - Manufacturing 1.71 Acre Parcel Call For Pricing



2641 La Mirada Drive 28,728 SF - Manufacturing 1.53 Acre Parcel Call For Pricing



2630 Business Park Drive 26,320 SF - Manufacturing 1.87 Acre Parcel \$7,238,000 - (\$275.00/PSF)



2465 Coral Street 26,026 SF - Distribution 1.40 Acre Parcel \$7,400,000 - (\$284.33/PSF)



1205 Avenida Chelsea 22,707 SF - Warehouse 1.20 Acre Parcel Call For Pricing

SALE AVAILABILITY BASED ON INFORMATION PROVIDED BY COSTAR REALTY INFORMATION INC. 01.19.2025

SAN DIEGO COMMERCIAL

TIM CLEPPER - PRESIDENT 380 S. MELROSE DR., SUITE 367, VISTA, CA 92081 TIM@SANDIEGOCOMMERCIAL.INFO WWW.SANDIEGOCOMMERCIAL.INFO CA DRE BROKER #: 01354303

ON THE MARKET FOR LEASE IN VISTA



2525 Birch Street 32,512 SF - Warehouse Call For Pricing



1395 Aspen Way 81,928 SF - Warehouse Call For Pricing



3215 Executive Ridge 44,630 SF - Warehouse Call For Pricing



2633 Progress Street 103,000 SF - Warehouse Sublease Rate: \$1.15 NNN/PSF



3280 Corporate View 59,828 SF - Manufacturing Call For Pricing



2640 Progress Street 33,804 SF - Manufacturing Call For Pricing



2260 Oak Ridge Way 59,379 SF - Manufacturing Call For Pricing



1325 Sycamore Avenue, Bldg. 2 21,789 SF - Manufacturing Call For Pricing (Sublease)

LEASE AVAILABILITY BASED ON INFORMATION PROVIDED BY COSTAR REALTY INFORMATION INC. 01.19.2025

SAN DIEGO COMMERCIAL

TIM CLEPPER - PRESIDENT 380 S. MELROSE DR., SUITE 367, VISTA, CA 92081 TIM@SANDIEGOCOMMERCIAL.INFO WWW.SANDIEGOCOMMERCIAL.INFO CA DRE BROKER #: 01354303